





**01** Ashwood | **02** Silver Maple with Riser Lights | **03** Silver Maple with Evolutions Rail™ Contemporary Style in Brick and Black Composite Balusters | **04** Mocha with Pecan Accents | **05** Tigerwood

YOU'RE AN INDIVIDUAL, so why not create an outdoor living space that fits your life, the way you want. TimberTech® offers a variety of products that can help you BUILD YOUR LIFE FROM THE DECK UP.

## CPG BUILDING PRODUCTS

# 

As a homeowner, we know that you expect great quality in what you put on your home – a product that allows maximum enjoyment with low maintenance.

At CPG Building Products, we take great pride in offering superior products that are created to do just that.

With over 25 years of experience in alternative building products, we have the expertise to deliver exceptional products for the exterior of your home and outdoor living spaces. With the combination of the AZEK and TimberTech brands, we provide an unparalleled portfolio of products including composite decking, capped composite decking, capped pvc decking, outdoor lighting, porch flooring, trim and moulding, pavers, and even product specific fastening solutions. To learn more about our TimberTech line of products, visit www.timbertech.com, or to learn more about our AZEK line of products, visit www.azek.com.

As consumer preferences have evolved over the last 20 years, we have developed innovative products to advance the category and meet the demand of the market. We listen to your needs and extensively research the best way for us to meet your needs. We take the time to develop products that will stand the test of time and provide the highest quality of life for our customers because you deserve it.

CPG Building Products is an industry leader in every product category we offer. You can feel confident that you are partnering with a company that has the expertise, knowledge, and innovative drive to bring you the best possible products to turn your home into a work of art – one that will be enjoyable and relaxing for years to come.

















#### WHICH ONE IS RIGHT FOR

Trying to decide which deck material is right for your project?

Choosing the right material for your space and lifestyle has never been easier. TimberTech® makes it easy to compare the different material options and choose the one that works best for you.

#### **Pressure Treated Wood**

While the options may vary by market with significant variation in pricing, many wood options are available. Although the charm and allure of a wood deck still attracts many traditionalists; the appeal often fades as quickly as the wood does. With the frequent and necessary maintenance required of wood decking, homeowners begin to regret this choice shortly after their deck surface begins to crack, splinter, warp, or cup. It is important when making any decision about decking to consider the installation costs as well as the ongoing maintenance costs. With this in mind, wood can become an expensive and time consuming proposition in only a few short years.

#### Composite (Like TimberTech®)

Composite decking is a combination of plastic and wood fiber and is more resistant to the elements than traditional wood decking. With composite decking, there are no splinters and no stress about the annual painting, sealing or staining a wood deck requires. Composite decking also comes in a variety of colors, surface textures, and price points. For the value conscious buyer who wants a low maintenance deck, composites are a great, practical choice. They offer all the benefits of rot-, decay- and insect resistance while providing a low maintenance deck board.

#### Capped Composite (Like TimberTech®)

Capped composite decking takes performance to a whole new level by taking the core of traditional composite decking and adding a protective non-wood, polymer cap. Capped composites offer enhanced scratch, stain and fade resistant properties. One of the primary benefits of capped composites is the ability to produce a surface look that closely emulates real wood – from the warmth of tropical hardwoods to the look of hand-scraped indoor flooring. High end looks with superior performance in a variety of price points make capped composite decking a choice to be considered by all discerning homeowners.

#### Capped PVC (Like AZEK®)

AZEK Capped PVC decking contains no wood fiber, and offers the broadest color assortment and natural wood grains available. AZEK Capped PVC is ranked #1 in quality and has a crisp, unparalleled aesthetic that can't be found in other decking materials. It is available in a variety of price points and can be considered across most budget ranges – especially factoring in the higher cost of ownership over 20 years that you find with other alternative materials. AZEK Capped PVC will not rot, crack, warp or splinter and does not require annual sanding, staining or sealing, giving you piece of mind, and more time to show off your outdoor masterpiece.




AND THE PARTY OF T				
	Pressure Treated & Other Soft Woods	Wood Plastic Composite	Capped Wood Plastic Composite	Capped PVC
Year of Debut	N/A	1995	2008	2009
Maintenance	Annual Staining & Sealing	Periodic Cleaning	Periodic Cleaning	Periodic Cleaning
Aesthetics	Must be Stained or Painted	Resembles Wood	Real Wood Look	Enhanced Real Wood Look
Residential Warranty	None	25-Year Against Material Defects, Termites and Rotting	25-Year Against Fade & Stain, Material Defects, Termites and Rotting	Limited Lifetime Against Material Defects, Termites and Rotting
Durability	*	**	***	***
Mold/Mildew Resistance	×	**	***	***
Stain Resistance	*	*	***	***
Scratch Resistance	*	*	**	***
Colorfast	*	*	***	***
Splinter Free	×	***	***	***
Heat Dissipation	*	*	*	**
Approximate Initial Upfront Cost	\$3.1K - \$3.9K	\$4.1K - \$4.7K	\$4.4K - \$5.3K	\$5.1K - \$5.7K
Approximate Cost of Ownership Over 20-Years*	\$16.5K - \$18.1K	\$11.1K - \$11.7K	\$9.5K - \$10.4K	\$9.9K - \$10.7K

<sup>\*</sup> Cost of Ownership is an estimate based on the average deck size of 320 sq. ft. and includes all materials and labor for annual cleaning/staining and pressure washing.



Is your wood deck falling apart, but your substructure still good?

Save time and money using TimberTech® decking to re-plank your existing deck instead of starting from scratch. When an old wooden deck becomes warped, splintered, and rotten, it's easy to re-plank using TimberTech composite or capped composite decking. Replacing wood decking with TimberTech decking gives you more time to enjoy your outdoor space as yearly staining and painting will no longer be necessary. And, as for rotting and splinters, well they too will be a thing of the past.



#### IT'S EASIER THAN YOU MIGHT THINK.\*



# REMOVE OLD DECK BOARDS



FACE FASTEN
THE PERIMETER
BOARDS



FINISH LAYING ALL SURFACE BOARDS USING A TIMBERTECH FASTENING SYSTEM



Will your TimberTech® deck be located on a second story? Will you be spending time on your deck at night?

Specifically designed for second-story decks, our DrySpace drainage system collects and channels moisture from the spaces between the planks above and turns the area below into a versatile, sheltered space for you to enjoy.













Nothing creates after-dark ambience like the warm glow of balanced lighting. Designed specifically for TimberTech railings, decking and steps, our award-winning lights use low-voltage, energy-efficient LED lights to let

you extend the use of your deck into the evening hours.



#### LIGHTING

#### 01 In-Deck Light

Mounts on deck surface to produce an ambient glow. Available in Architectural Bronze.

#### 02 Post Cap Light

Generates a subtle glow around any TimberTech RadianceRail® or RadianceRail Express® Post Cap. Post Caps sold separately.

#### 03 Riser Light

Gives off a soft light for added safety on stairs. Available in Architectural Bronze.

#### 04 Accent Light

Produces a delicate down-light on posts. Typically used on transition posts or near stairs for additional safety. Available in White and Architectural Bronze.

#### 05 Under-Rail Light

Produces a subtle down-light glow in between balusters. Light fixture hides in underside of the top rail.

For more information on TimberTech Lighting products, visit timbertech.com.



#### **EXPOSURE TO SUN**

How much sun exposure does your deck get everyday? What is the traffic like on your deck?

Many questions should be considered when planning your deck project. If your deck gets a full day of sun, you might want to consider choosing a lighter color as lighter colors in general are cooler to the touch than darker colors. And, our Earthwood Evolutions® collection offers a 25-year limited residential fade and stain warranty.



Beat the afternoon sun by adding a custom screen built from TimberTech® post sleeves and Brown Oak Fascia. Add Post Cap Lights for extra elegance at night.



# TRAFFIC & WARRANTY

TimberTech products are made from the highest quality materials that are designed to provide years of use and enjoyment. TimberTech decking and railing products are covered by a 25-year limited warranty for residential applications and a 10-year limited warranty for commercial applications. TimberTech Earthwood Evolutions® decking is also covered by a 25-year residential limited fade and stain warranty. The products are guaranteed against termites, checking, splitting, decay, rot and splintering. Depending on environmental conditions, colors may change over time, consistent with the warranty guarantees where applicable. For a complete copy of TimberTech warranties, visit timbertech.com.








#### THE PERFECT SHADE











Sophisticated and earthy, gray can tone down or intensify the impact of surrounding colors. These shades create a palette that can homogenize or contrast color, texture and pattern. These stone and weathered wood influenced colors make a beautifully subtle statement.


01 ReliaBoard® Gray | 02 TwinFinish® & DockSider® Gray | 03 Silver Maple | 04 Stone Ash | 05 Ashwood







Predictable and welcoming, these wood influenced hues can support a wide range of color accents. These browns can be luxurious as well as wholesome and versatile. They convey a feeling of calm and comfort in a palette that is familiar to nature.







Beige - These neutrals are calm and relaxing and are the most popular in today's homes. This color family easily coordinates with a wide variety of other hues and materials. Newer interpretations are more saturated and provide more contrast.

Red - A historically based, traditional Americana color family that reflects friendliness. These warm, mineral based colors pair well with pastels and vivid accents as well as established traditional tones.

01 Sandy Birch | 02 ReliaBoard® Cedar | 03 TwinFinish® & DockSider® Cedar | 04 Pacific Rosewood









Rustic and refined, these earthy colors provide warmth and reliability in both traditional and contemporary designs. These browns can be the foundation for various color schemes and complement metal finishes well. Quietly confident, they provide a rich background for gathering and socializing.







From Casual Contemporary to Coastal, let us help you choose the products that best match the style you are trying to achieve. For more detailed information, visit timbertech.com/Style

We make it easy for you to make your deck a reflection of your own personal style. Choose from one of the five styles here, or mix them together for a unique personal touch. Then, let us show you the best decking and railing products to use to get the look you want.











#### 01 Casual Contemporary

This style uses reclaimed wood, brick, and old furniture to make a statement. These rustic materials are mixed with plastics, aluminum and other low luster metals for a contrast that adds character. The textiles used with this style are made of natural looking materials with natural looking patterns. Accessories add a punch of color and are made from materials like ceramic and concrete.

#### 02 Traditional

This style has been updated to maintain relevance today. It uses materials like wicker, teak, wrought iron and powder coated aluminum metal finishes. Patterns include florals, botanicals and stripes in traditional colors. Updated Traditional mixes antiques and reproductions with more contemporary elements in a diverse color palette and pattern mix. This mix helps create a more contemporary design statement.

#### 03 Eclectic

This style mixes scale, color, pattern, and finishes to create a unique look. Furniture and accessories do not match, instead they are a mix of repurposed materials in both bold colors and soft vintage hues. Aged metal finishes are mixed with satin nickel and oil rubbed bronze. The addition of whimsical and unique accents are very common and used for personal expression.

#### 04 Americana

This style uses natural materials with simple shaker style shapes and freshly painted finishes on rough backgrounds. Prints and patterns include a mix of small and large prints like florals and stripes. Turned spindle furniture legs and architectural trim details are used for character. Traditional colors like ocher, sienna and burnt umber are mixed with new accents of brighter blues and greens.

05 Coastal - uses wicker, rattan and worn weathered wood in both natural and whitewashed finishes. Accents include found objects like beach glass, rocks and wood. Patterns and motifs are traditional and include stripes, checks, and nautical icons like fish, shells, coral, and rope. Colors include ocean blues, navy, lake greens, gray and white.

#### PRODUCT SUGGESTIONS



**Accent Decking Primary Decking Color: Color:** Tigerwood Mocha Ashwood Stone Ash

#### Railing:

Evolutions Rail™ Contemporary Style in Black CableRail or Aluminum Balusters to match

#### Other:

Use In-Deck lights on the perimeter of the deck or along walkways to give your space a modern flair.



**Primary** Accent **Decking Color: Decking Color:** Pacific Rosewood Pecan Mocha **Tigerwood** 


#### Railing:

RadianceRail® in Black or Kona® Glass Kit or Composite Balusters in Black

#### Other:

Use Accent Lights in architectural bronze on your post sleeves, especially around stairs or sitting areas. Use architectural bronze Riser Lights on every other riser. If more lighting is desired, you can add Post Cap Lights to each post.

#### ECLECTIC



PrimaryAccentDecking Color:Decking Color:TigerwoodPacific RosewoodStone AshSandy Birch

#### Railing:

Evolutions Rail™ Contemporary in Black RadianceRail® in Slate Gray Glass Infill or Aluminum Balusters

#### Other:

For a unique look, add the Bench and Planter kit with Titanium hardware offered by our sister brand, AZEK Building Products and create an abundance of outdoor seating that is perfect for entertaining.

#### COASTAL



PrimaryAccentDecking Color:Decking Color:Silver MapleStone AshDockSider® GrayReliaBoard® GrayPacific RosewoodPacific Rosewood

#### Railing:

RadianceRail® in White White Composite Balusters or Glass Infill

#### Other:

Use Post Cap Lights on each post to create a soft ambiance and relaxing feel.

#### **AMERICANA**



Primary Accent
Decking Color:
Pecan Mocha
Pacific Walnut Rustic Elm

#### Railing:

Evolutions Rail™ Contemporary in Traditional Walnut Composite Balusters in Black Composite Balusters in Traditional Walnut

#### Other:


Use Under-Rail lighting to create a soft glow throughout your entire deck space.

# TO GET MORE INFORMATION ON YOUR PERSONAL STYLE, VISIT TIMBERTECH.COM/STYLE





## LEGACY COLLECTION




Extend your indoor style and personality to your outdoor living experience. TimberTech's Legacy Collection has the appearance of beautiful handscraped hardwood that is unique to any other decking. This timeless style will adapt to any décor from rustic and traditional to eclectic and contemporary.






- A Deck shown in Mocha with Pecan accents, Kona® RadianceRail with Round Aluminum Balusters and Lighting.
- **B** Add Riser Lights to stairs for added safety.
- **C** Alternate the color and direction of the boards to create an inlay design.
- **D** Add In-Deck lights to the perimeter of your deck or along a walkway for a unique look



# Shown: Pacific Teak Decking with Pacific Walnut Accents, Kona® RadianceRail® with Black Composite Balusters and Lighting



# TROPICAL COLLECTION

#### **PACIFIC ROSEWOOD**

#### PACIFIC TEAK

#### **PACIFIC WALNUT**


A sun-soaked spectrum of tropical tones evokes the atmosphere of a beach-side, ocean-view retreat. The multi-color streaking in each board creates an authentic grain pattern, inviting you to relax and enjoy your personal tropical paradise.

- A Deck shown in Pacific Walnut with Silver Maple accents.

  Traditional Walnut Evolutions Rail™ Contemporary with Cable.
- **B** Build your deck around an existing mature tree and get the shade you are looking for without using bulky umbrellas.
- **C** Use a contrasting color on the stairs for added aesthetic appeal.







## TERRAIN COLLECTION

BROWN OAK VARIEGATED COLOR

SILVER MAPLE

**VARIEGATED COLOR** 

**SANDY BIRCH** 

STONE ASH

#### **RUSTIC ELM**

The timeless appeal of the earthy tones in the Terrain Collection make for captivating choices. The scalloped bottom edge offers an affordable alternative with the same superior quality and low-maintenance that homeowners have come to expect from TimberTech capped composites.

- A Deck shown in Sandy Birch with Brown Oak accents, Kona® RadianceRail® with Square Aluminum Balusters and Lighting
- **B** Extend your rail posts and add riser boards to create a built-in screen from the afternoon sun. Use canvas drop cloths for an outdoor curtain with a natural look.
- **C** Use coordinating Fascia to create a privacy wall.



# RELIABOARD®



Value-conscious homeowners choose ReliaBoard for its traditional, wood-like look and low-maintenance. With such a surprisingly affordable alternative, there's simply no reason to settle for staining, sealing, splinters and constant upkeep.

- **A** Deck shown in Cedar, Kona® RadianceRail® with Kona Composite Balusters and Lighting.
- **B** Add a custom built bench to your deck for added seating while entertaining.
- **C** Multi-level decks can create designated "rooms" for grilling, eating and even lounging.











# TWINFINISH® & DOCKSIDER®



TwinFinish is designed for versatility and expression — with the top side displaying our authentic, slip-resistant VertiGrain surface, and the bottom a serrated texture that's ideal for contrasting accents, built-ins, benches and boxes. TwinFinish composite decking is sure to complement any outdoor space while allowing you to add your own personal style.

DockSider is perfect for heavy-use public places like theme parks, stadiums and hotels. Its robust, splinter-resistant surface and unique, 24-inch on-center span deliver decades of durable, low-maintenance performance. Whether it's a backyard deck, a yacht club marina or a seaside boardwalk, DockSider offers a clear superior alternative.

- A Deck shown in TwinFinish Cedar
- **B** Curved seating
- **C** Built in planter boxes

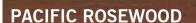
## CAPPED COMPOSITES

#### EGACY

	AND THE REAL PROPERTY.
МОСНА	TIGERWOOD
	The second second

Plank Dimensions	Squa	re Should Lengths	dered	Gro	oved Len	12" Fascia	7½" Riser	
Difficusions	12' 16' 20' 12' 16' 20'		12'	12'				
0.94" x 5.360"		•	•	•	• • •		•	•

#### TROPICAL



**PACIFIC WALNUT** 

#### **PACIFIC TEAK**

Plank Dimensions	Squa	Square Shouldered Grooved Lengths F			12" Fascia	7½" Riser		
Difficusions	12'	16'	20'	12'	16'	20'	12'	12'
0.94" x 5.360"		•	•	•	•	•	•	•

**BROWN OAK** 

STONE ASH

SILVER MAPLE

**RUSTIC ELM** 

#### **SANDY BIRCH**

Plank Dimensions	Squa	re Should Lengths	dered	Gro	Grooved Lengths			71/4" Riser
Diffiensions	12'	16'	20'	12' 16' 20'		20'	12'	12'
0.94" x 5.360"		•	•	•	•	•	•	•

**CEDAR GRAY** 

Plank Dimensions	Square Shouldered Lengths			Gro	oved Len	12" Fascia	7½" Riser	
	12'	16'	20'	12'	16' 20'		12'	12'
0.94" x 5.360"	•	•	•					

#### **TWINFINISH®**

CEDAR		GRAY		
	Causes Chauldarad		1.0"	71/

Plank Dimensions	Squa	Square Shouldered Lengths			oved Len	gths	12" Fascia	7½" Riser
Difficusions	12'	16'	20'	12'	16'	20'	12'	12'
1" x 5.360"		•	•	•	•	•	•	•

#### **DOCKSIDER®**

**CEDAR GRAY** 

Plank	Square Shouldered Lengths			Gro	oved Len	12" Fascia	71/4" Riser	
Dimensions	Dimensions 12' 16' 20' 12' 1		16'	20'	12'	12'		
1.25" x 5.5"	•	•	•					

While the Product is designed to resist fading, no material is fade proof when subjected to years of exposure to ultraviolet (UV) rays and the elements. For more details visit www.timbertech.com/warranty-and-care.

# TRADITONAL

COMPOSITES

#### **COMPARE BY**









All TimberTech Deck colors are made from the highest quality materials. Our capped composite boards add a unique protective polymer shell for increased protection against the elements. Differences in material technologies and manufacturing processes drive the multiple price points.









































**DARK BROWN** 



**RAIL STYLE** 








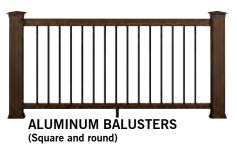


**BALUSTERS CABLE & GLASS** 












(Evolutions Rail Builder style only)

Style and versatility are the two primary factors contributing to the multiple price points of TimberTech Rail. RadianceRail and Evolutions Rail Contemporary offer two unique looks but offer the versatility of 5 infill options. RadianceRail Express and Evolutions Rail Builder are designed for more value-conscious homeowners. Infill options are more limited, but they still come in a variety of color options to fit your style.





# Shown: Black RadianceRail with Cable and Lighting



## RADIANCERAIL®

Smooth lines. Classic colors. Visible elegance. Invisible hardware. Our most popular railing adds a distinctive profile and sturdy, high-end presence to any deck. RadianceRail is offered in six colors with five infill options; composite balusters, square aluminum balusters, round aluminum balusters, cable, and glass kit. Mix and match in a myriad of combinations to suit your personal style. Choose from a variety of our lighting options or create custom curves to match virtually any deck shape. All colors of RadianceRail are available in 6' and 8' sections. In addition, white and black are available in 10' sections.

#### 01 Choose your Color



#### 02 Choose Balusters, CableRail or Glass






# Shown: White RadianceRail Express



### RADIANCERAIL EXPRESS®

Specifically designed for quick and easy installation with our 4" x 4" post sleeves, RadianceRail Express offers a high-quality, capped composite railing system that has the solid feel and look of painted wood. At a surprisingly affordable price, RadianceRail Express is a must have for the value-conscious homeowner. All colors of RadianceRail Express are available in 6' and 8' sections.

#### 01 Choose your Color



#### **02** Balusters Available





# Shown: Classic Black Evolutions Rail Contemporary with Round Aluminum Balusters



# EVOLUTION SRAIL™ CONTEMPORARY


High-style, modern aesthetics meets low-maintenance sensibility. Evolutions Rail is a composite railing system that offers the best view of your surroundings and features a sleek, continuous top rail, uninterrupted by posts. This system is also designed to accommodate your choice of five dramatic infill options: stainless steel cable, square aluminum balusters, round aluminum balusters, glass channel kit or composite balusters.

#### 01 Choose your Color



#### 02 Choose Balusters, CableRail or Glass








(GLASS NOT INCLUDE

# Shown: Classic Black Evolutions Rail Builder with Pacific Walnut Top Rail, Round Metal Balusters and Pacific Walnut Decking

# Shown: Classic Black Evolutions Rail Builder with Pacific Walnut Top Rail, Round Metal Balusters and Pacific Walnut Decking



## EVOLUTION SRAILTM BUILDER

Some simply love the dramatic lines – others appreciate a practical place to set drinks or small plates. Designed for value-conscious homeowners, Evolutions Rail Builder Style offers the same clean, flat, continuous top rail design in an affordable alternative with metal infill.

#### 01 Choose your Color



#### 02 Choose Balusters or Glass





# 

#### **RADIANCERAIL®**



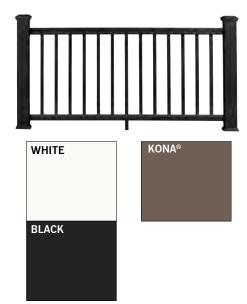
BLACK SLATE MOUNT



	Lei	ngth	
6'	8'	10'*	16'
•	•		
•	•	•	
•	•	•	
3	6"	4	2"
	•		•
	•		•
•		•	
	•		•
	•		•
10	00'	50	00'
	•		•
W	nite	Bla	ack
	•		•
	•		•
39"	42"	8'	12'
	•		•
4" 2	X 4"	5" 2	X 5"
			•
			•
	• • • • • • • • • • • • • • • • • • •	6' 8'	• • • • • • • • • • • • • • • • • • •

<sup>\*10&#</sup>x27; Rail Packs will only be available in White and Black

#### **RADIANCERAIL EXPRESS®**



		Lei	ngth					
RadianceRail Express®	6'	8'	10'	16'				
Rail Packs	•	•						
Rail Packs for Stairs		•						
	3	6"	42"					
Composite Balusters (Hollow)		•	•					
	39"	42"	8'	12'				
Post Sleeves - 4" x 4"	•		•					
	4" X 4"		5" 2	X 5"				
Post Caps		•						
Post Skirts		•						

#### **EVOLUTIONS**RAILTM CONTEMPORARY

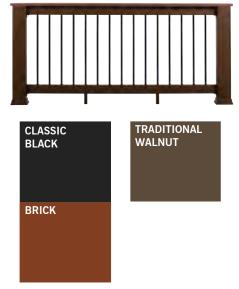
	Length			
Evolutions Rail™ Contemporary	6'	8'	10'	16'
Rail Packs	•	•		
Top Rail				•
	36"		42"	
Composite Balusters	•		•	
Aluminum Balusters - Straight (Round & Square)	•		•	
Aluminum Balusters - Stair (Round & Square)	•		•	
CableRail Hardware Kit	•		•	
CableRail Intermediate Baluster (Straight & Stair)	•		•	
	100'		500'	
Stainless Steel Cable	•		•	
	White		Black	
6' Glass Kit (Glass not included)	•		•	
	39"	42"	8'	12'
Post Sleeves - 5" x 5"		•	•	
	4" X 4"		5" X 5"	
Post Caps				•
Post Skirts				•



#### **EVOLUTIONS**RAILTM BUILDER

Evolutions Rail™ Builder	Length			
	6'	8'	10'	16'
BuilderBoard	•	•		
	36"		42"	
Metal Balusters Straight	•		•	
Metal Balusters Stair	•		•	
	White		Black	
6' Glass Kit (Glass not included)	•		•	
	39"	42"	8'	12'
Post Sleeves - 5" x 5"		•	•	
	4" X 4"		5" X 5"	
Post Caps				•
Post Skirts				•

TimberTech products are designed to resist fading. Depending on environmental conditions, colors may change over time, consistent with the warranty guarantees where applicable.



<sup>\*\*</sup> Also available in heights to provide a less than 2" gap from deck surface to bottom rail.







**TOUCHES** 



#### 02 Cortex®

01 CONCEALoc®

Gun.

TimberTech's CONCEALoc hidden

the ease of installation with the look

with the FastenMaster® Tiger Claw

of a fastener-free surface. Compatible

fastener system is designed to combine

Designed exclusively for TimberTech planks, TimberTech Cortex provides a discrete, hidden fastening solution for perimeter boards and stairs. Not designed for use with Reliaboard® or Terrain.



#### 03 TOPLoc\*

TOPLoc face and fascia fastening systems come in colors to coordinate with all TimberTech boards and are designed to minimize mushrooming. Backed with a 25-year limited warranty. Also available in stainless steel.

\* Reg. U.S. Pat. & Trademark Office





#### 01 Gates Gate kits are available exclusively for RadianceRail®, but custom orders can be placed for gates in other TimberTech railing styles. Gate products are for decorative use only.

#### 05 Fascia

Gives your deck a finishing touch with various color options that coordinate with TimberTech deck boards.





#### 02 ADA Hand Rail System Designed to work with all

of the TimberTech railing systems, this addition meets the requirements of the Americans with Disabilities Act. Available in White and Black.

#### 06 End Coat

Designed to match all TimberTech colors, end coat paint serves as an aesthetic finish to complete the look of exposed end cuts.





#### 03 Evolutions **BuilderBoard®**

Available in Classic Black, Traditional Walnut and Brick.

#### 04 Riser

Designed for use as a riser for stairs and available in matching colors for TimberTech deck planks.

#### 07 Secure Mount Post<sup>TM</sup> & Deck Mounting Kit

This kit is designed to allow TimberTech railing installations on decks or concrete surfaces – no treated 4x4 post required.

#### **ADDITIONAL WAYS TO GET INFORMATION**

Looking for additional information as you plan for your perfect deck?

TimberTech makes it easy to get all of the information you need to design, plan and build your perfect deck. We offer a variety of resources for you to use throughout the process so you'll always have the answer you need.



The deck applications depicted in this brochure are for display purposes only and not for the purpose of validating the suitability, warrantability or safety of any particular installation or application of the product. Always consult TimberTech's Installation Instructions as well as local building codes to ensure proper installation. Shown: TimberTech Legacy in Tigerwood with AZEK Premier Rail in Kona® and Round Aluminum Balusters.



Have a decking question? Ask Us. We know building a deck is a big project and can be complicated – maybe even a little intimidating. What materials to use, how much will it cost, who will build it – just a few of the questions you need answered. As decking experts with a passion for outdoor living, we created this site so you can do just that – ask us any question about your deck project or our products. We'll get the straight answers to help you make the right choices for your new deck.





**01 Photo & Video Gallery** Get inspired and browse our collection of photos and videos.



**04 Installation Help**We offer a variety of installation guides and videos that walk you through the process of installing TimberTech products.



**02 iPad® App**Get the best in App technology. Download the TimberTech iPad App and start imagining your perfect deck today.



O5 Technical Guide
Get technical information for all TimberTech products in the NEW 2015 Technical Product Guide online. To download visit timbertech.com/technicalguide

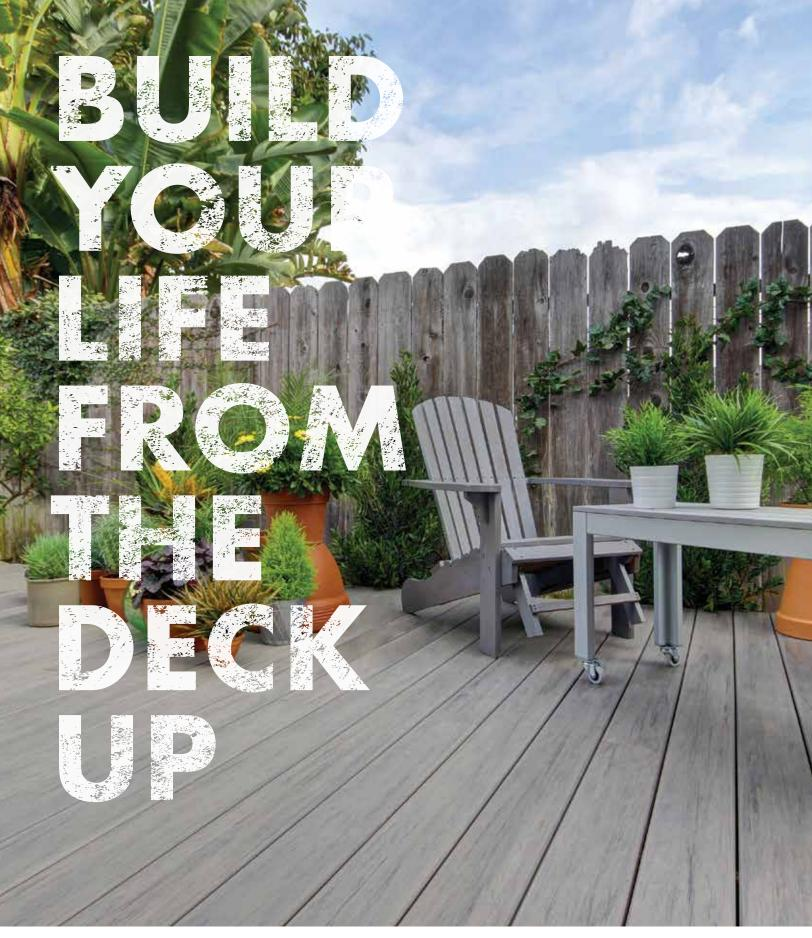


**03 Deck Designer**Design your dream deck
online with our free design
tool. Create, change and
save as many designs as
you'd like.



**06 Samples**Visit our online store and order a variety of 2ft. samples of your choice.

Make sure to follow your local building code and TimberTech's Decking Installation Guide found on TimberTech.com For more information visit TimberTech.com or call 1-800-307-7780.



DECKING | RAILING | LIGHTING | FASTENING CPG Building Products LLC 894 Prairie Avenue • Wilmington, OH 45177 timbertech.com • 1.800-307-7780 ©2015 CPG Building Products LLC LIT-TTPRODUCT 01/15

